Keishísh ka Dú<u>k</u> Alder & Cottonwood

**Grade Levels 2-3** 

A series of elementary level thematic units featuring Tlingit language, culture and history were developed in Juneau, Alaska in 2004-6. The project was funded by two grants from the U.S. Department of Education, awarded to the Sealaska Heritage Institute (Boosting Academic Achievement: Tlingit Language Immersion Program, grant #92-0081844) and the Juneau School District (Building on Excellence, grant #S356AD30001).

Lessons and units were written by a team of teachers and specialists led by Nancy Douglas, Elementary Cultural Curriculum Coordinator, Juneau School District. The team included Juneau teachers Kitty Eddy, Shgen George, Kathy Nielson, Hans Chester and Rocky Eddy, and SHI language team members Linda Belarde, Yarrow Vaara, David Katzeek, John Marks, Mary Foletti, Rose Natkong and Jessica Chester. Curriculum consultants Julie Folta and Toni Mallott assisted and Annie Calkins edited the lessons and units.

Lessons were field tested in Juneau classrooms in 2005-6.

All units are available online at sealaskaheritage.org.




# TEACHER RESOURCES



Keishísh

Alder tree





### Cottonwood tree



# X'áax' aasí

Apple tree



Aas

### Evergreen tree




# Héen

Water



<u>K</u>útlk'w

Soil




<u>G</u>agaan

Sun



As gutú

Forest



Aas goowú

### Tree stump



Séew

Rain



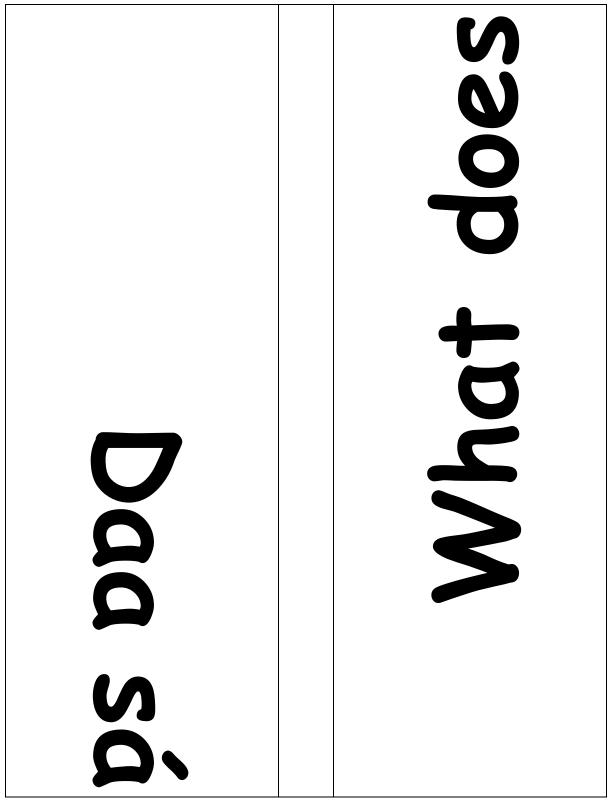
yadaak'atsk'ú

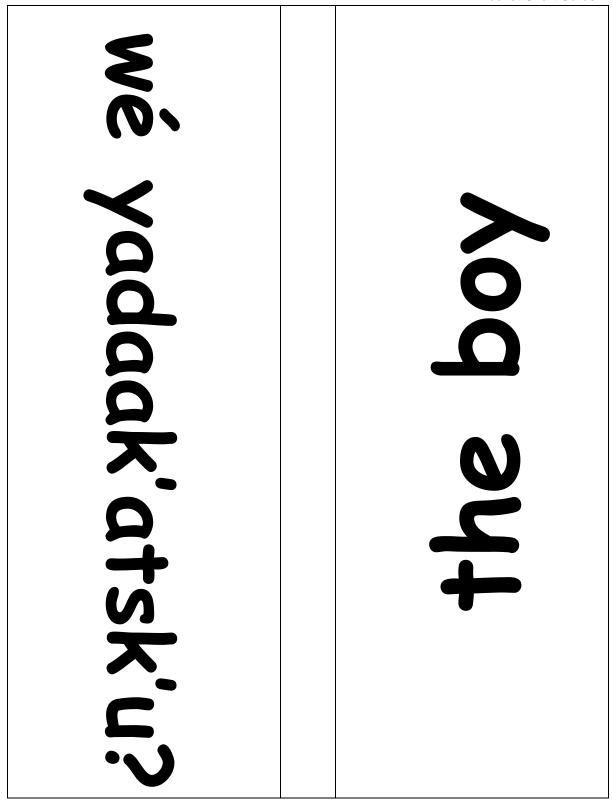
Boy

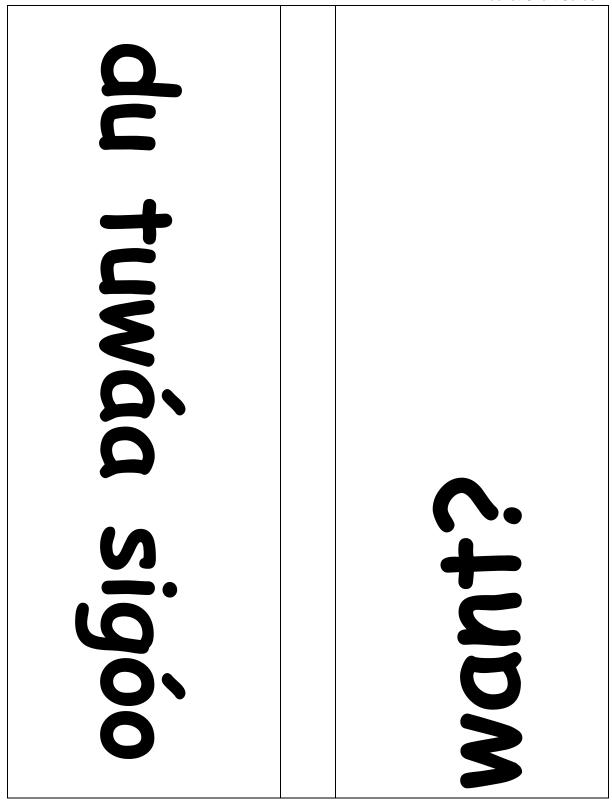


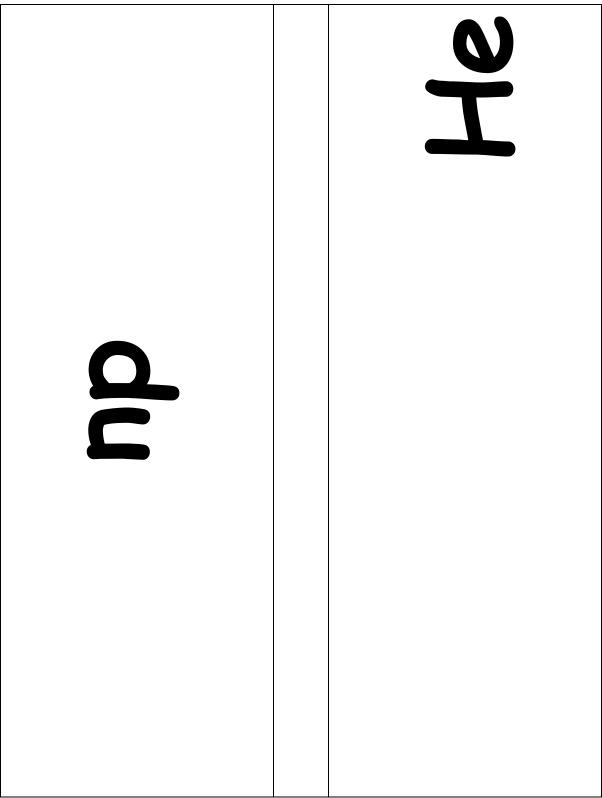
X'áax'

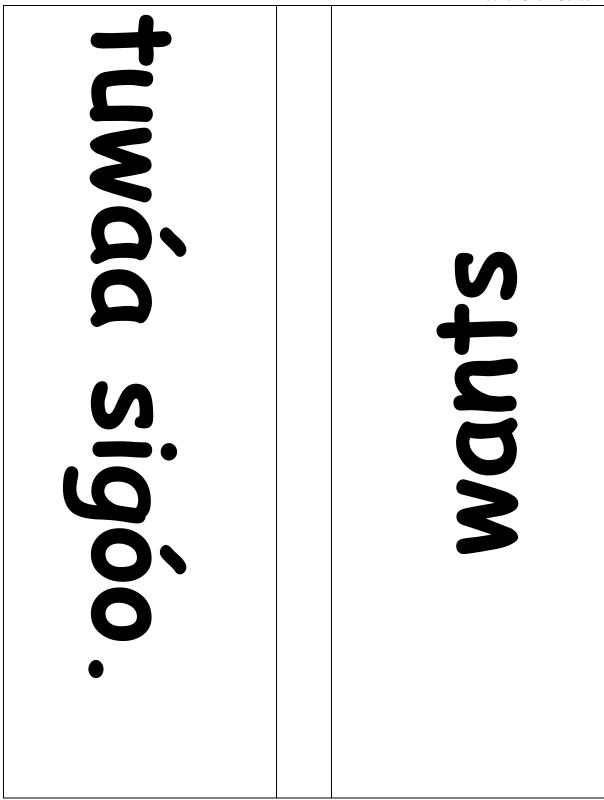
Apple

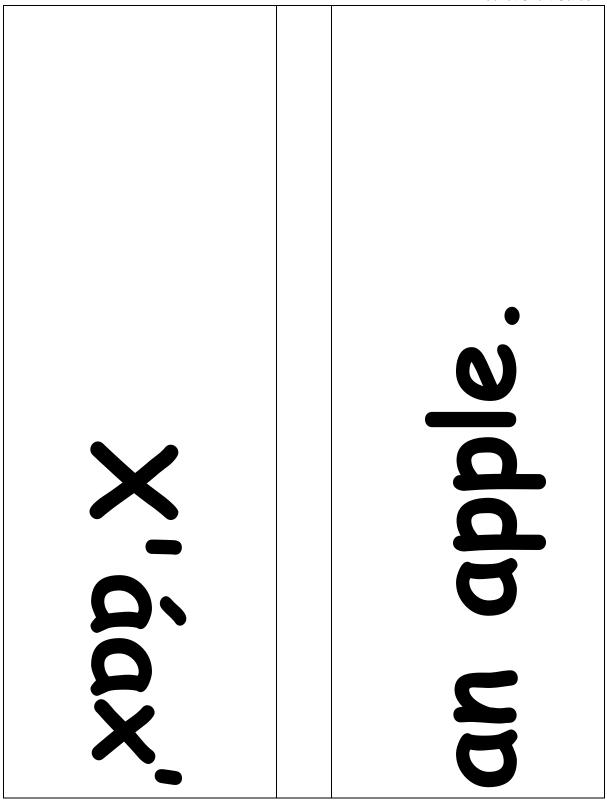


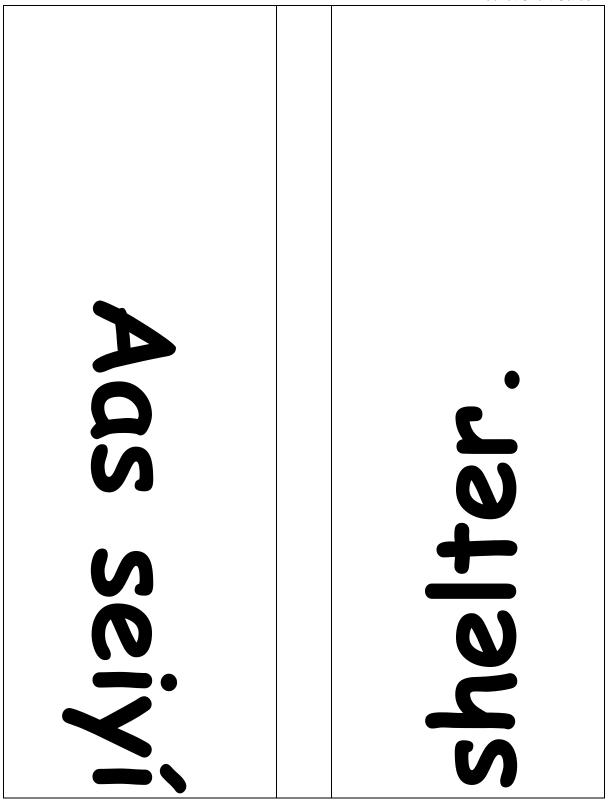


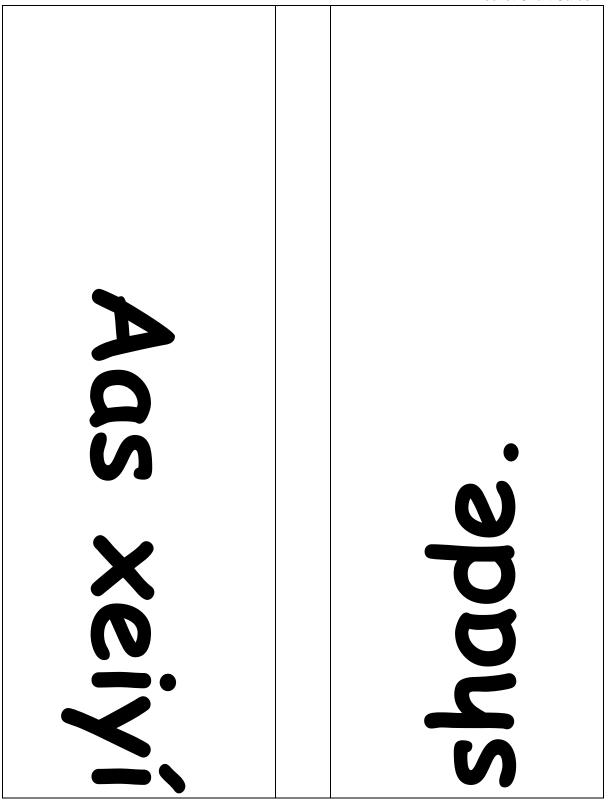


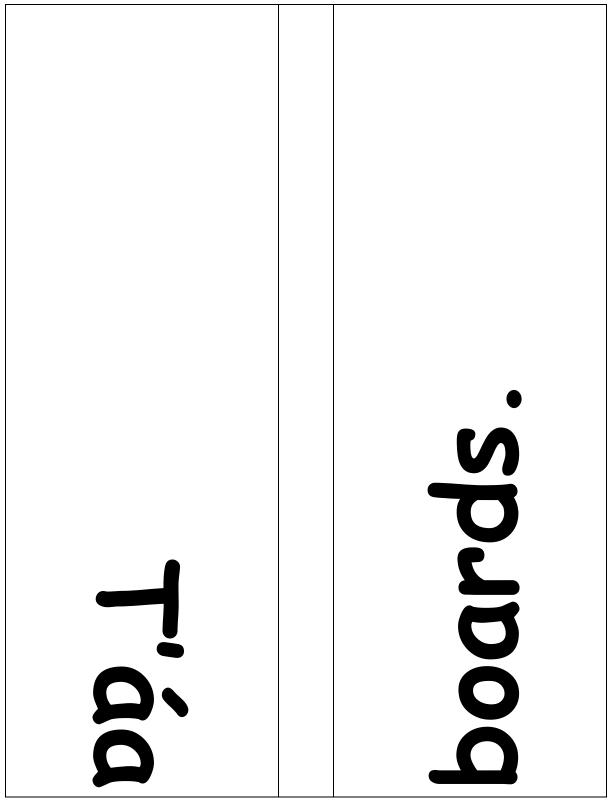


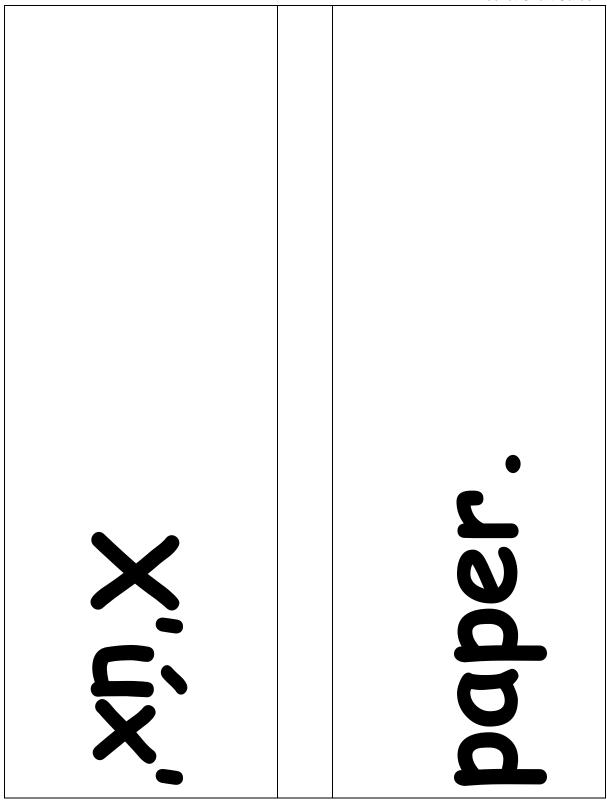


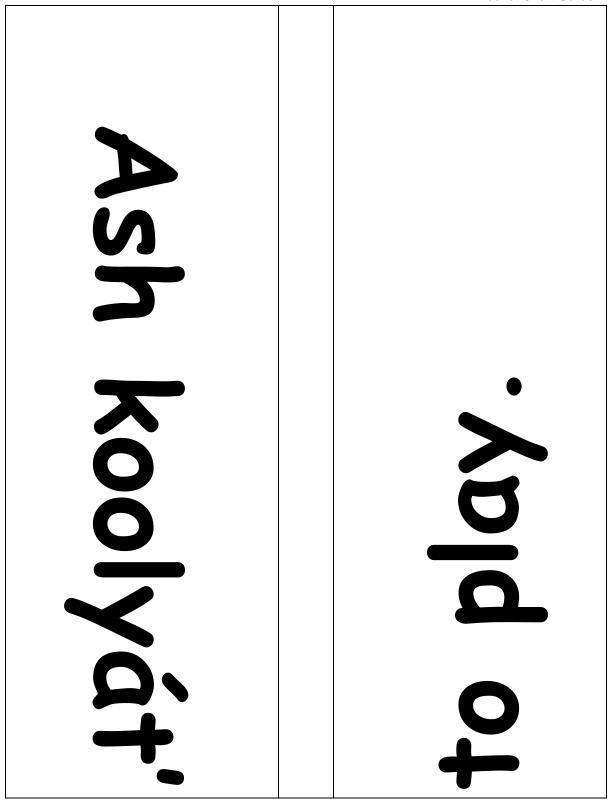












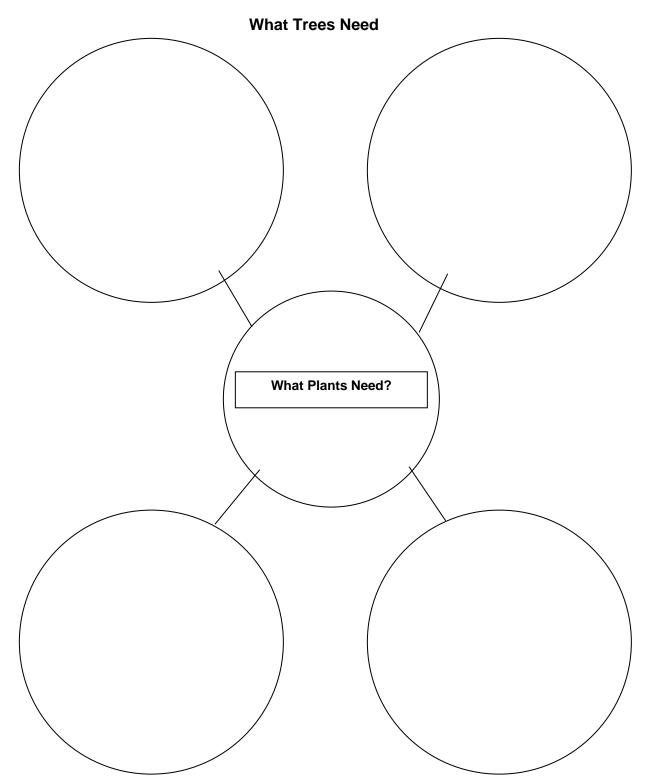
#### What a Plant Needs


Draw a tree.

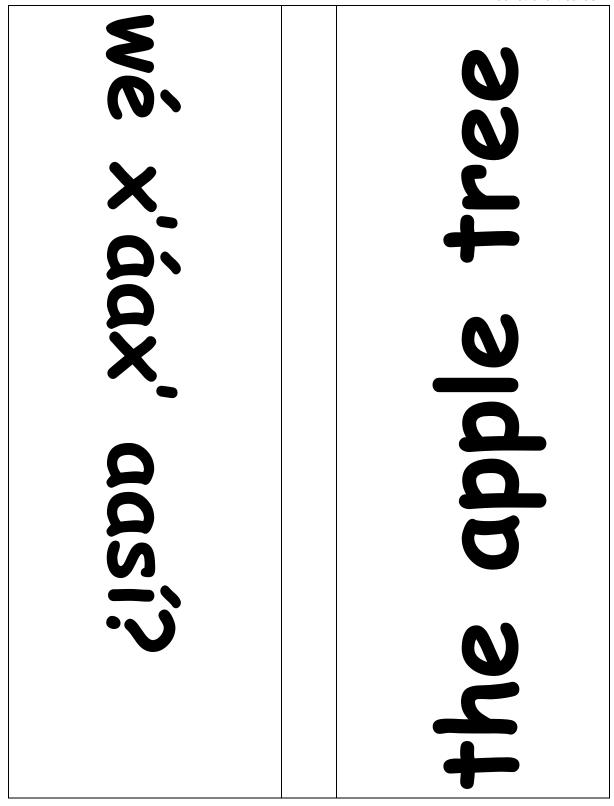
Show something it needs.

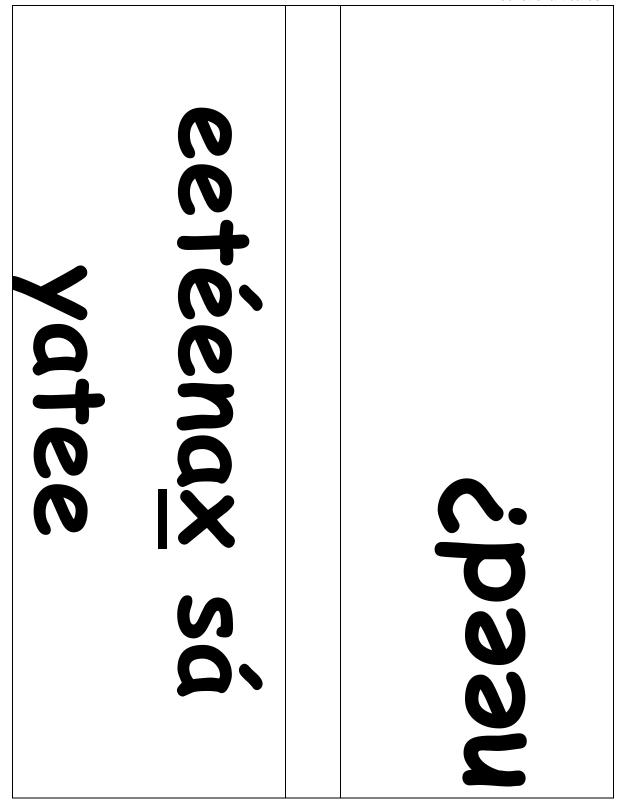
<u>K</u> útlk'w	soil
<u>G</u> agaan	sun
Héen	water
Yées daséik'w	fresh air

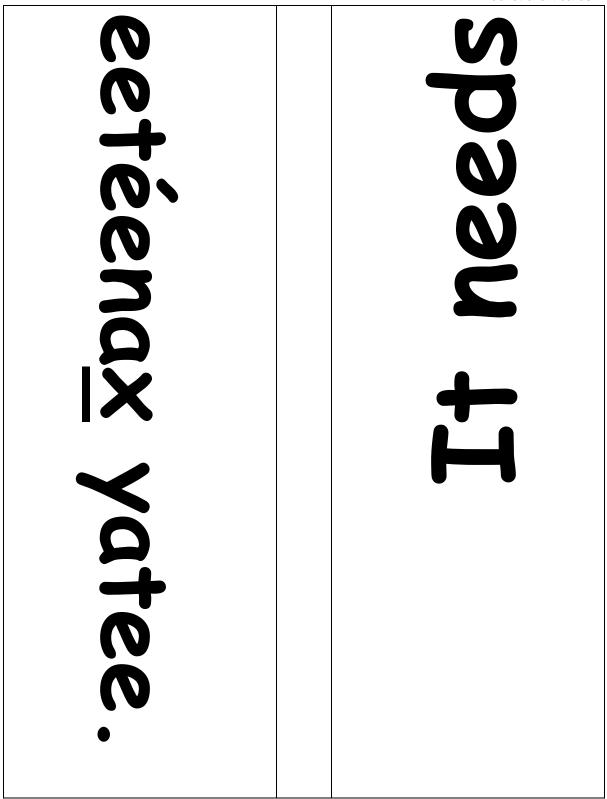
*Keishísh <u>ka</u> Dú<u>k</u> – Alder/Cottonwood Unit Lesson 1 – Activity #4* 










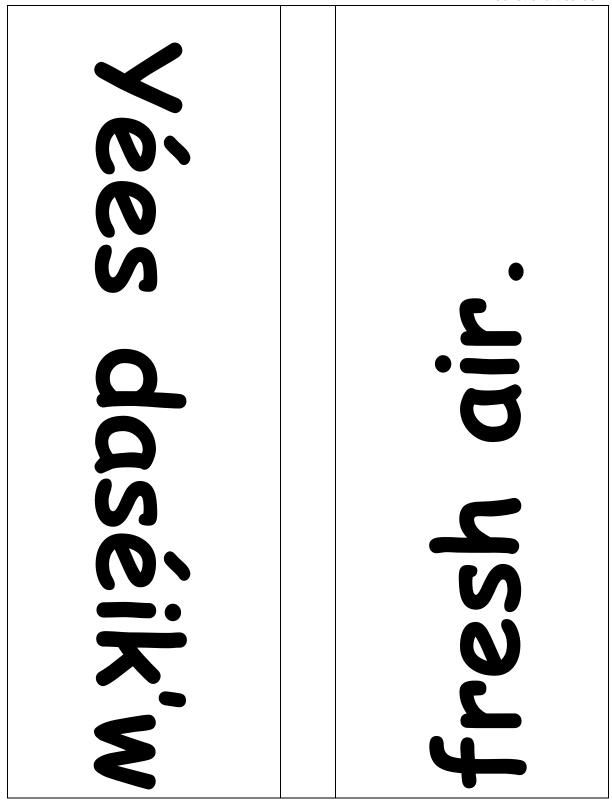












Keishísh <u>ka</u> Dú<u>k</u> – Alder/Cottonwood Unit Lesson 1 – Extension Activity

Leaves Word Search

Find the hidden words within the grid of letters.

```
E L M V A A Z I T S Z P U Z M
A A S U N A H S H X V K O Z U
QW J A S H H D Y Z X E E O I
E J W C B F R C B S L C L E F
A J U Y O K R G A D E D P X O
D B A U F T R E H R A J A N G
T E E J C E T V O T F X M Q T
H Q Y B E J J O Y G R R S P I
A T B N N O X E N I F E X Q I
T L R W M A L D Y W L Y E A D
N B D Q U L C J D V O D G U H
A V X E O L R O K R Z O Z T U
T F B W R F I L K M K D V U
T W M F O X U Y A O M K B V Y
J J U H E F D O U Y R O B G P
```

alder	elm	maple	tree
color	green	oak	yellow
cottonwood	leaf	sun	



Created with Discovery Channel School's PuzzleMater.

Leaves Word Search

Find the hidden words within the grid of letters.

A A S UN A H S H X V K O Z U QW J A S H H D Y Z X E E O I
EJWGBFRCBSLCLEF
AJUYQKRGADEDPXO
DBAUFTREHRAJANG
TEEJCETVOTFXMQT
HQYBEJJQYGRRSPI
ATBNNOXENIFEXQI
TARWMALDYWLYEAD
NBQULGJDVQDGUH
AVXEOLROKRZOZTU
TFBWRRFILKMKDVU
TWMFOXUYAQMKBVY
JJUHEFDOUYROBGP

alder	elm	maple	tree
color	green	oak	yellow
cottonwood	leaf	sun	




Created with Discovery Channel School's PuzzleMater.

Keishísh <u>ka</u> Dú<u>k</u> – Alder/Cottonwood Unit Lesson 1 – Extension Activity

**Word Scramble** 

P XPL		
	Unscramble These Tree Words	
AND N IS	rete evlaes	
	kbra troos	
下是教堂	dese odwo	



# Keishísh tuságu

#### Alder trunk



Keishísh looní

Alder bark



# Keishísh ťáni

#### Alder branch



### Keishísh shakée

Alder canopy



# Keishísh kayaaní

Alder leaf



### Keishísh s'oos'ani

Alder cones



### Keishísh x'aakeidí

Alder seeds



# Dú<u>k</u> tuságu

### Cottonwood trunk



# Dú<u>k</u> looní

Cottonwood bark



# Dú<u>k</u> ťáni

### Cottonwood branches



# Dú<u>k</u> shakée

Cottonwood canopy



# Dú<u>k</u> kayaaní

**Cottonwood leaves** 



# Dú<u>k</u> x'aakeidí

#### Cottonwood seeds



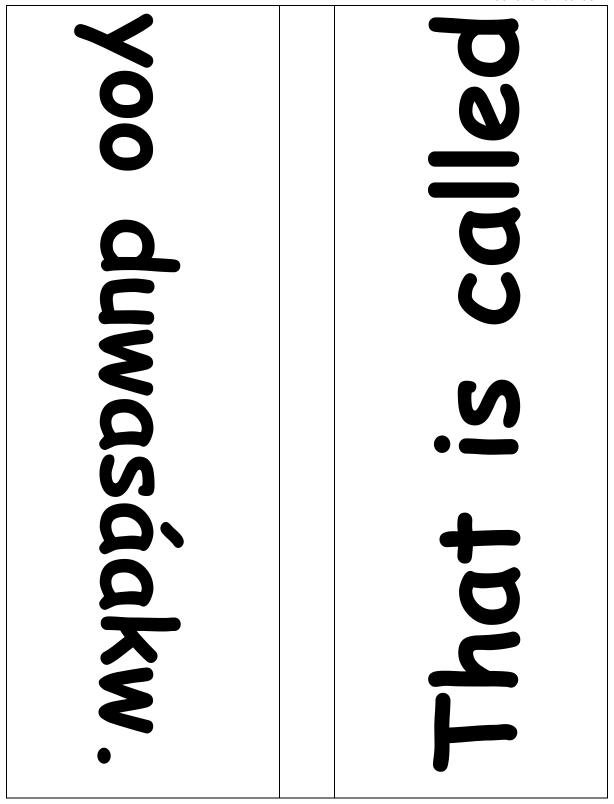
# Dú<u>k</u> tu.eetí


#### Cottonwood heartwood

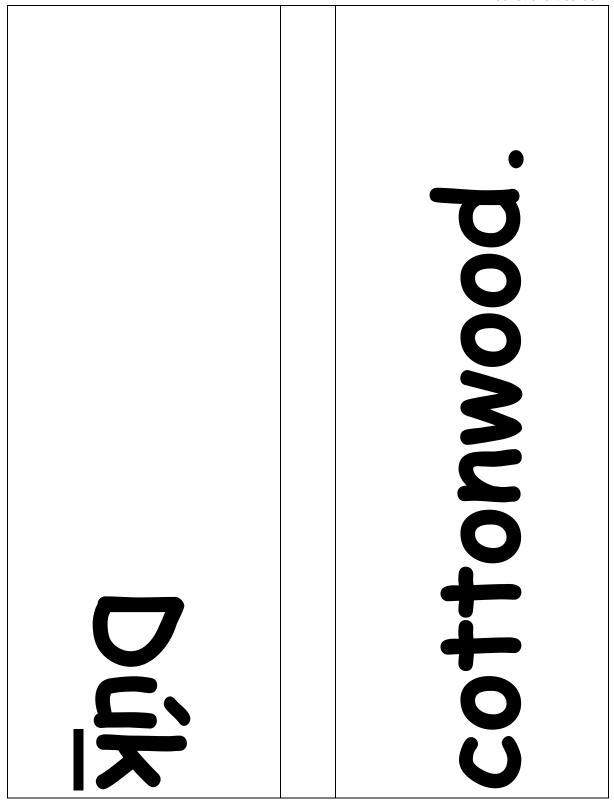
Pocket chart cards Náa calle , his Juwasáak /hat

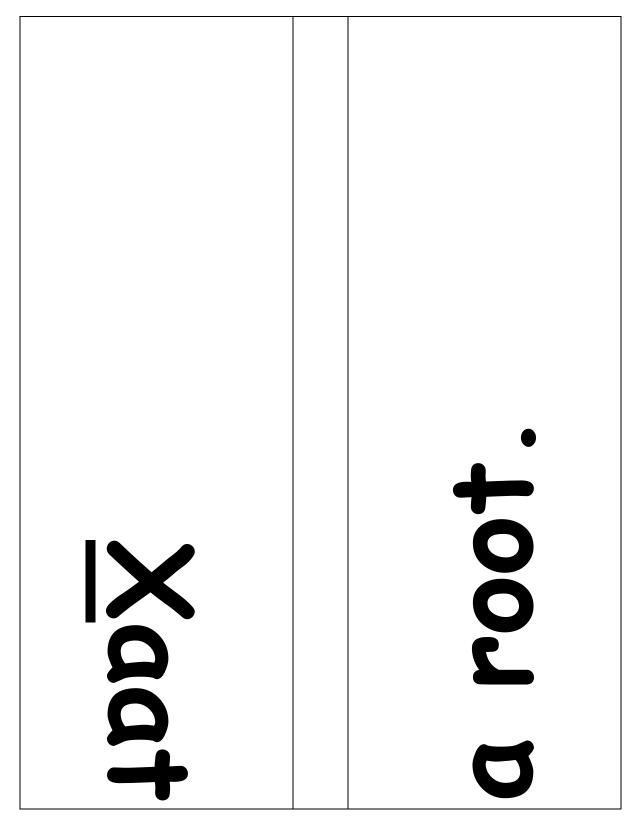
Keishísh ka Dúk - Alder/Cottonwood Unit

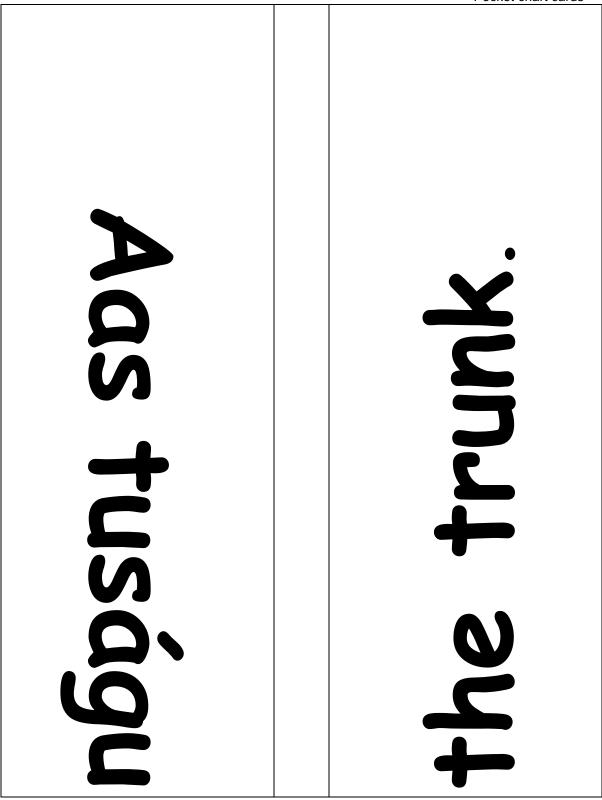
Lesson 2 - Activity #1

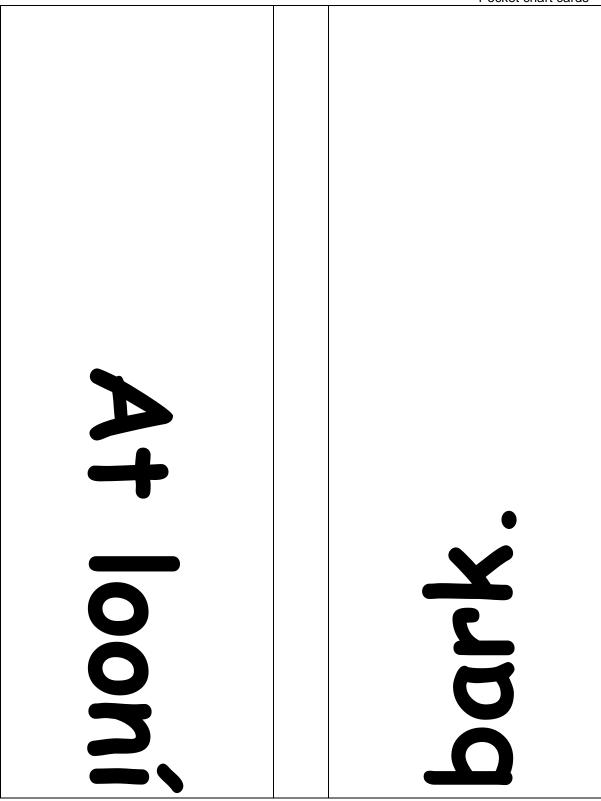


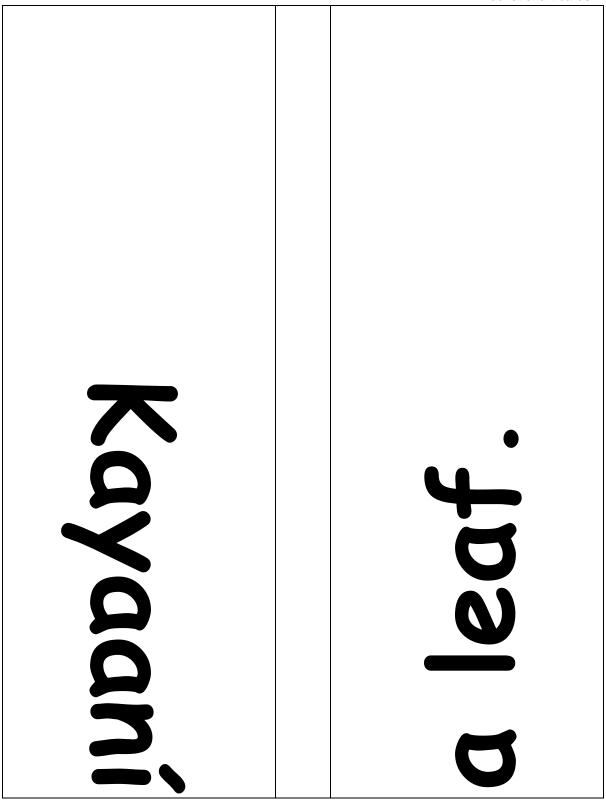


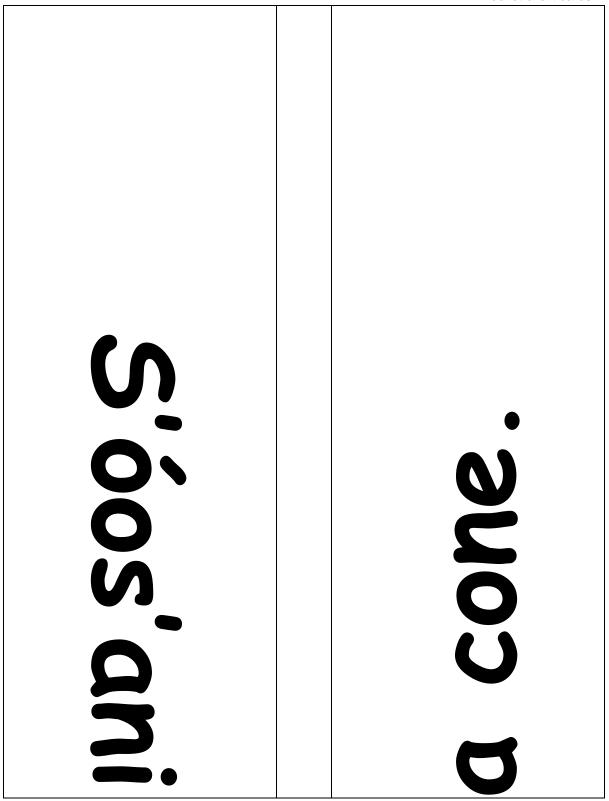


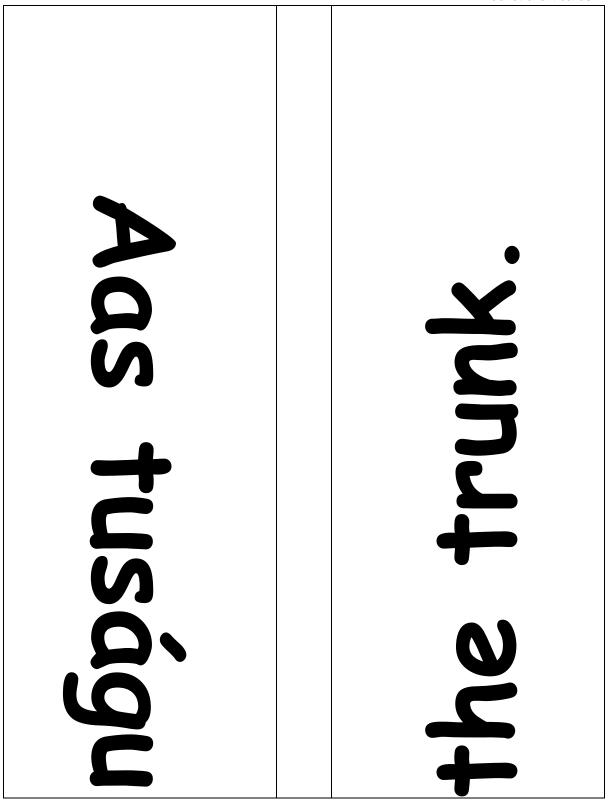


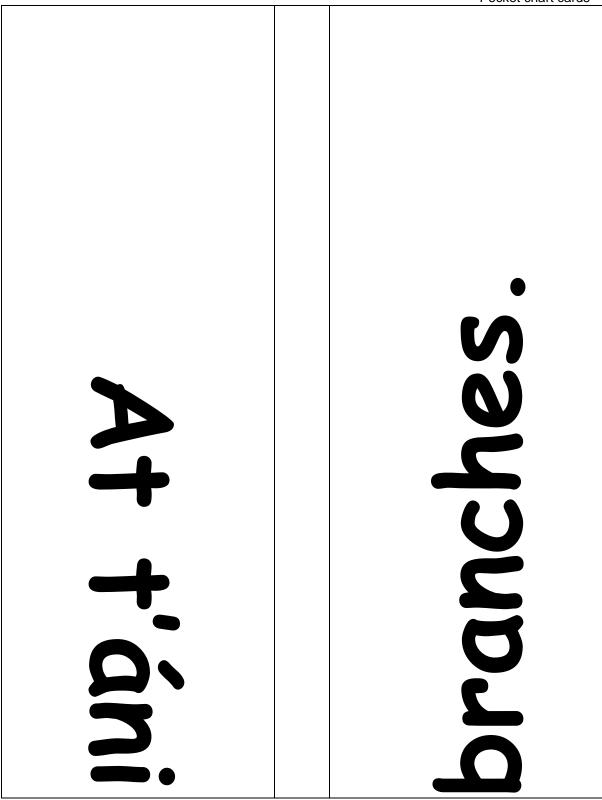


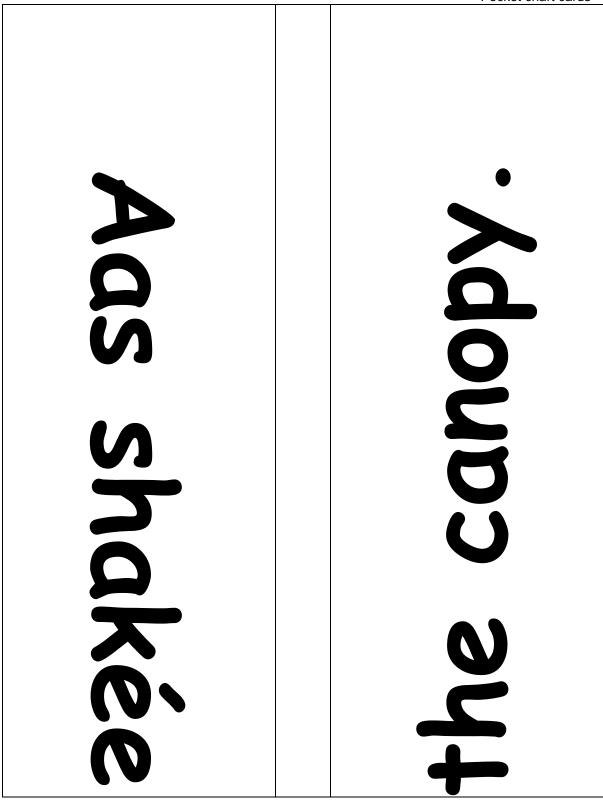


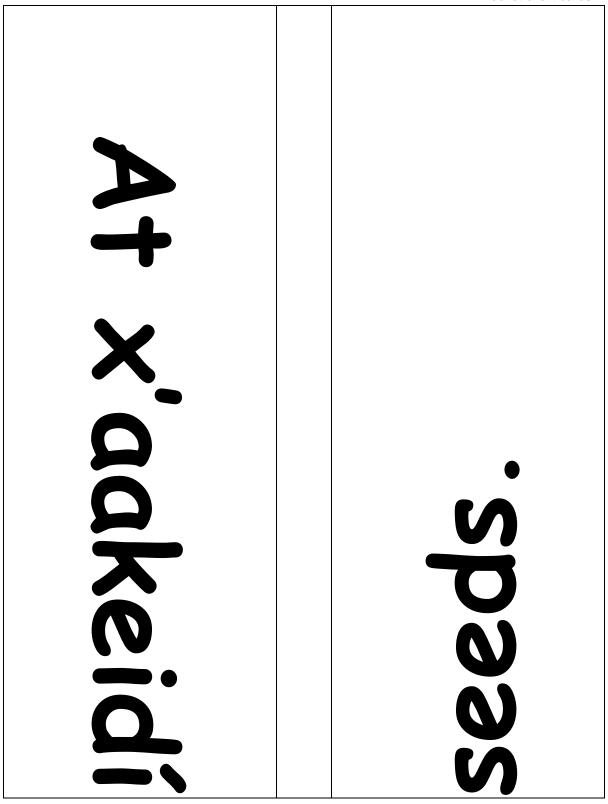


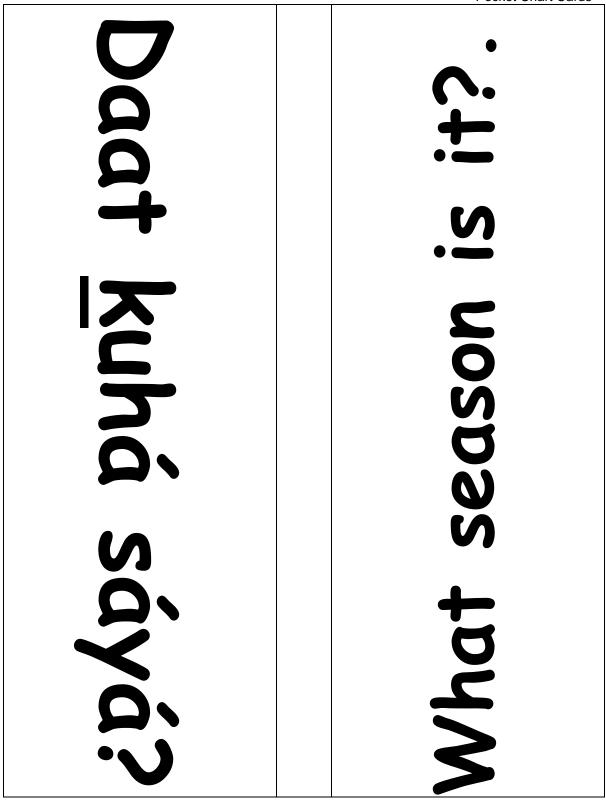


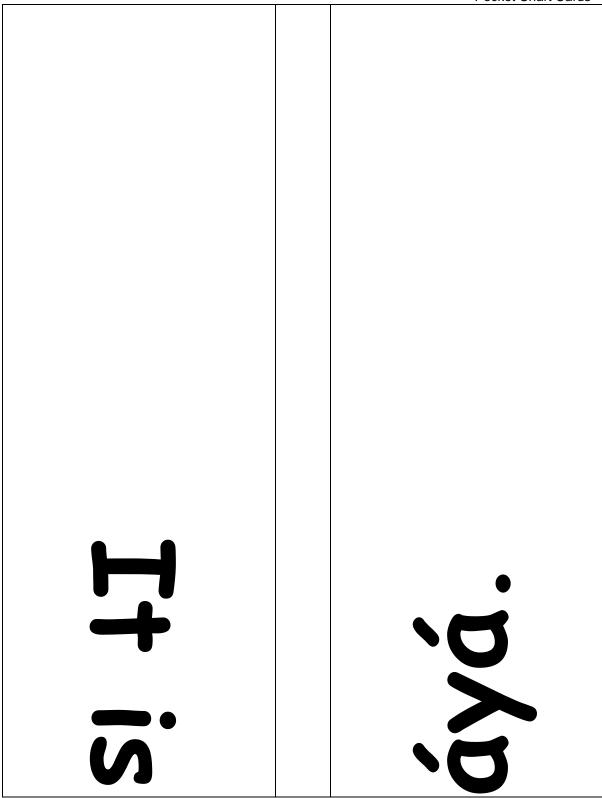


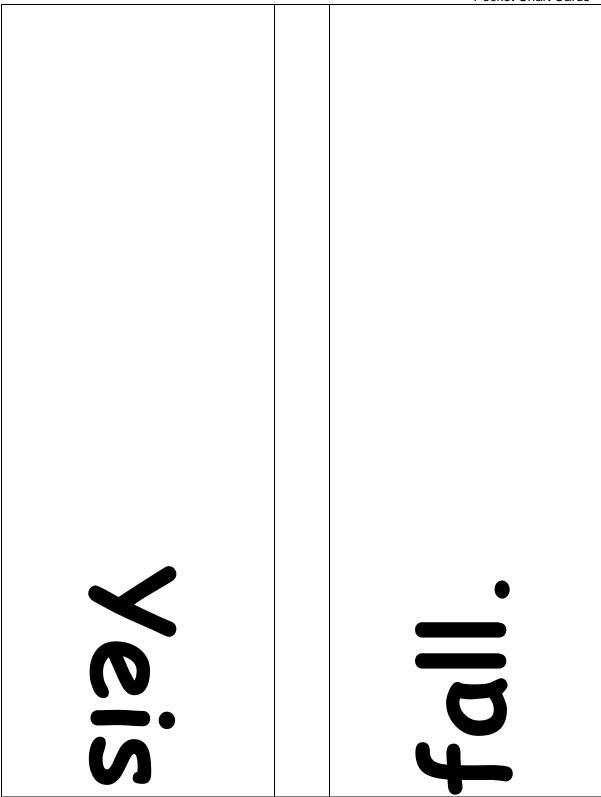


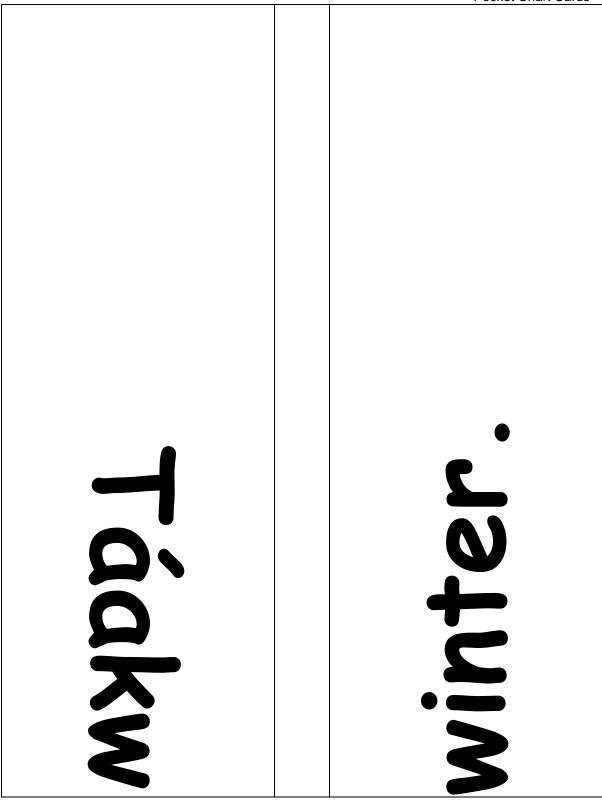





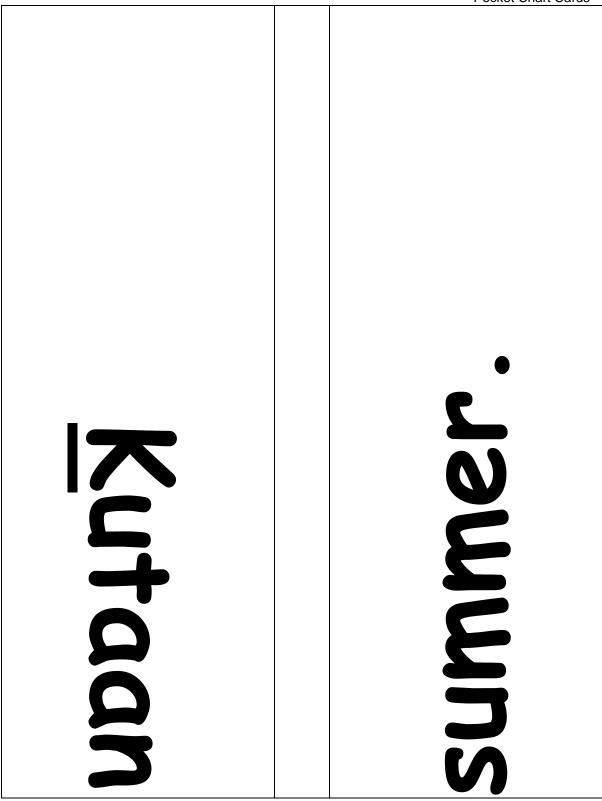













Keishísh <u>ka</u> Dú<u>k</u> – Alder/Cottonwood Unit Lesson 3 – Activities #2-5

#### Draw and Label an Alder or Cottonwood Tree

Daat kuhá sáyá?

What season is it?

\_\_\_\_\_á*yá.* It is \_\_\_\_\_.



Keishísh <u>k</u>a Dú<u>k</u> – Alder/Cottonwood Unit Lesson 3 – Activity #1 Study prints

S'agwaat yá<u>x</u> kayaaní yatee yeisx'w. Leaves are brown in the fall.



Keishísh



Keishísh <u>k</u>a Dú<u>k</u> – Alder/Cottonwood Unit Lesson 3 – Activity #1 Study prints

# *Hóoch'i kayaaní táakwx'w.* Leaves are gone in the winter.



*Keishísh <u>k</u>a Dú<u>k</u> – Alder/Cottonwood Unit Lesson 3 – Activity #1 Study prints* 

Kayaaní at sháadi yá<u>x</u> táakw.eetíx'w <u>k</u>uwoohaayee. Leaves sprout in the spring.



Keishísh



Dú<u>k</u>

*Keishísh <u>k</u>a Dú<u>k</u> – Alder/Cottonwood Unit Lesson 3 – Activity #1 Study prints* 

# S'oow yá<u>x</u> kayaan'i yatee <u>kutaanx'.</u> Leaves are green in the summer.



Keishísh



Dú<u>k</u>

## Leaf Comparison

Pick two leaves. Draw and write your answers in the form below.

Draw a picture of a leaf.	Draw a picture of a leaf.
How are they alike?	How are they different?

Keishísh <u>ka</u> Dú<u>k</u> – Alder/Cottonwood Unit Lesson 4 – Activity #3

## My First Leaf/My Second Leaf

My First Leaf

Measure the length (from top to bottom) and width (how long from one side to the other) of your first leaf.

My leaf is \_\_\_\_\_\_ centimeters long. My leaf is \_\_\_\_\_\_ centimeters wide. Draw or trace and color a picture of your leaf in the space below.

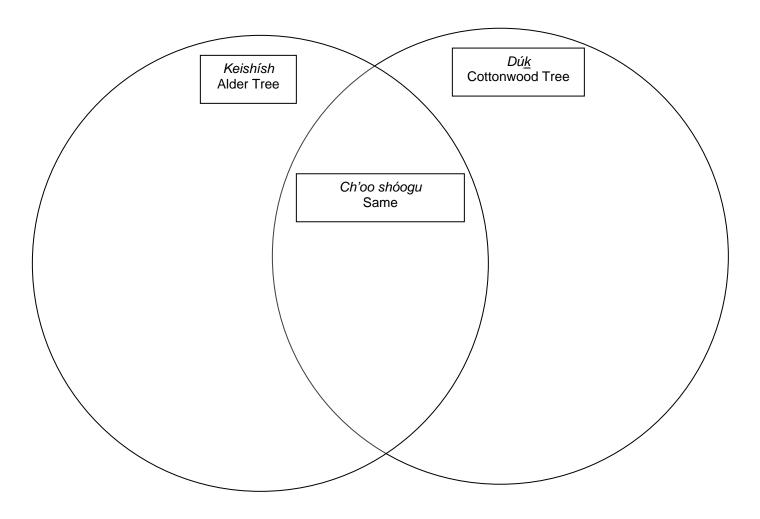
#### My Leaf

Measure the length (from top to bottom) and width (how long from one side to the other) of your first leaf.

My leaf is \_\_\_\_\_\_ centimeters long. My leaf is \_\_\_\_\_\_ centimeters wide. Draw or trace and color a picture of your leaf in the space below.

Keishísh <u>k</u>a Dú<u>k</u> – Alder/Cottonwood Unit Lesson 4 – Activity #4

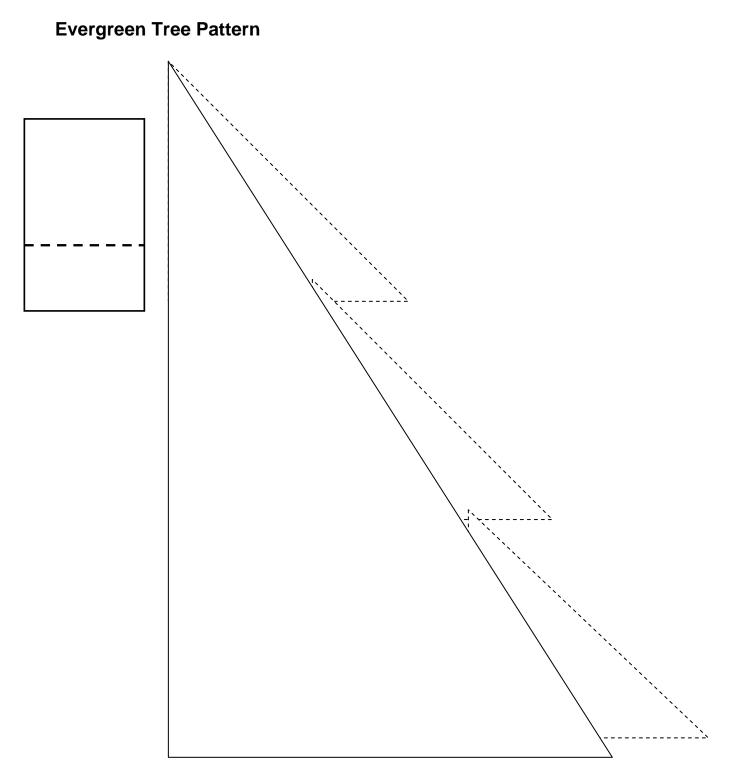
## Tree Comparison Venn Diagram



Objectives	Needs Improvement	Satisfactory	Outstanding	Point Earned
Student was able to find and identify alder and cottonwood leaves. Student can explain how the shape, size, and color of the leaf tells what tree leaf is from.	<b>1 point</b> Found and identified one leaf. <b>O points</b> Cannot tell what tree a leaf is from.	2 points Found and identified two leaves. 2 points Can identify the tree of one leaf.	3 points Found and identifies three or more leaves. 4 points Can tell two or more leaves and the trees they are from.	
Student can use words to describe the leaves.	1 point Can use at least one word to describe a leaf.	<b>3 points</b> Can use two or three words to describe a leaf.	<b>5 points</b> Can use four or more words to describe a leaf.	
			Score:	

### Rubric Alder/Cottonwood Leaf Identification

Keishísh <u>k</u>a Dú<u>k</u> – Alder/Cottonwood Unit Lesson 5 – Activity #1



## Your Family Tree

A family tree tells about the people who live in your family. It also tells about relatives who lived long ago. These people are called your ancestors. Write in the names of the people on your own family tree.

We have \_\_\_\_\_\_ relative. Relatives make up a family.

Make a family tree with each member's name on a branch

	ME	Sister	Brother
Aunt	Mother	Father	Aunt
Uncle			Uncle
Mother's Mother			Father's Mother
	Mother's Father	Fathe Fathe	

Keishísh ka Dúk - Alder/Cottonwood Unit Lesson 5 – Activity #3

Name \_\_\_\_\_ Date\_\_\_\_\_

### What do Roots and Stems Do?

How much water is in the cup?		
Day 1	cm	
Day 2	cm	
Day 3	cm	
Day 4	cm	
Day 5	cm	

What happened to the water?

1. \_\_\_\_\_

	<u> </u>	 	
2.			
-			
З		 	
<b>J</b> .			

<b>A t'áni</b>	<b>Aas tuságu</b>	<u>X</u> aat
Branches	Trunk	Root
<i>Kayaaní</i>	Free	<b>At Iooní</b>
Leaves	Space	Bark
<u>K</u> útlk'w	<i>Héen</i>	<u>G</u> agaan
Soil	Water	Sun light

<i>Kayaaní</i>	<b>A t'áni</b>	<u>X</u> aat
Leaves	Branches	Root
<b>At Iooní</b>	Free	<b>Aas tuságu</b>
Bark	Space	Trunk
<u>K</u> útlk'w	<b>Héen</b>	<u><b>G</b></u> agaan
Soil	Water	Sun light

<b>Aas tuságu</b>	<b>A t'áni</b>	<u>X</u> aat
Trunk	Branches	Root
<b>At Iooní</b>	Free	<u><b>G</b></u> agaan
Bark	Space	Sun light
<u>K</u> útlk'w	<i>Kayaaní</i>	<i>Héen</i>
Soil	Leaves	Water

<i>Héen</i>	<b>A t'áni</b>	<u>Kútlk'w</u>
Water	Branches	Soil
<b>At looní</b>	Free	<u><b>G</b></u> agaan
Bark	Space	Sun light
<i>Kayaaní</i>	<b>Aas tuságu</b>	<u>X</u> aat
Leaves	Trunk	Root

<i>Héen</i>	<i>Kayaaní</i>	<u>K</u> útlk'w
Water	Leaves	Soil
<b>A t'áni</b>	Free	<u><b>G</b></u> agaan
Branches	Space	Sun light
<u>X</u> aat	<b>At looní</b>	<b>Aas tuságu</b>
Root	Bark	Trunk

<b>Aas tuságu</b>	<b>Kayaaní</b>	<u><b>G</b></u> agaan
Trunk	Leaves	Sun light
<b>A t'áni</b>	Free	<i>Héen</i>
Branches	Space	Water
<u>K</u> útlk'w	<b>At looní</b>	<u>X</u> aat
Soil	Bark	Root

<i>Kayaaní</i>	<b>A t'áni</b>	<b>Aas tuságu</b>
Leaves	Branches	Trunk
<u>K</u> útlk'w	Free	<b>At Iooní</b>
Soil	Space	Bark
<i>Héen</i>	<u><b>G</b></u> agaan	<u>X</u> aat
Water	Sun light	Root

<i>Kayaaní</i>	<u><b>G</b></u> agaan	<b>Aas tuságu</b>
Leaves	Sun light	Trunk
<b>A t'áni</b>	Free	<u>K</u> útlk'w
Branches	Space	Soil
<b>At looní</b>	<i>Héen</i>	<u>X</u> aat
Bark	Water	Root

<u>X</u> aat	<b>Aas tuságu</b>	<i>Héen</i>
Root	Trunk	Water
<b>A t'áni</b>	Free	<i>Kayaaní</i>
Branches	Space	Leaves
<b>At looní</b>	<u>Kútlk'w</u>	<u><b>G</b></u> agaan
Bark	Soil	Sun light

Keishísh <u>k</u>a Dú<u>k</u> – Alder/Cottonwood Unit Lesson 7 – Activity #1

### Plant life cycle Ka.éi<u>x</u> at <u>k</u>usteeyí

l sáayí	
Your name	

*Yaa yagiyee* Date\_\_\_\_\_

Predict when the seeds will germinate\_\_\_\_\_

Predict what the adult plant will look like. Compare them when the plants have grown.

Wé ka.éi<u>x</u> at kayshaxit. Draw the plant.

Waa sákw ligéi wé ka.éi<u>x</u> at? Waa sákw ligéi wé kayaaní? Daa sákw liséikw wé <u>k</u>'eikaxwéin?

How tall is the plant? What size is the leaf? What color is the flower?

## **Germinating seeds**

Record your observations as the seed sprouts. What do you see? What does each plant part do?


Three Part of Plants		
<u>X</u> aat Root	<b>A kadíx'i</b> Stem	<i>Kayaaní</i> Leaf
1001	Stem	Leai

#### Keishísh <u>ka</u> Dú<u>k</u> – Alder/Cottonwood Unit Extension Activity

Name	Date
------	------

#### Plant Crossword Puzzle

Complete the puzzle using the clues shown below.



#### Across

- 1. the evaporation of water into the air
- 2. a gass without color, taste, or odor

#### Down

- 3. ground, earth, or dirt
- 4. the green color in most plants
- 5. nourishment that helps plants live and grow
- 6. substances of the earth neither plant nor animal
- 7. substances that provide food and nourishment




Created with Discovery Channel School's PuzzleMater.

#### Keishísh <u>ka</u> Dú<u>k</u> – Alder/Cottonwood Unit Extension Activity

#### Plant Crossword Puzzle

Complete the puzzle using the clues shown below.



#### Across

- 1. the evaporation of water into the air
- 2. a gass without color, taste, or odor

#### Down

- 3. ground, earth, or dirt
- 4. the green color in most plants
- 5. nourishment that helps plants live and grow
- 6. substances of the earth neither plant nor animal
- 7. substances that provide food and nourishment



Created with Discovery Channel School's PuzzleMater.

## Keishish <u>ka</u> Dú<u>k</u> - Alder and Cottonwood Unit **Tlingit Components**

### Lesson 1

Vocabulary

1. tree aas 2. alder tree keishísh *3.* the spirit of the tree people aas kwáani 4. respect at yaa awunéi *5.* soil kútlk'w 6. sun <u>q</u>agaan 7. water héen 8. fresh air vées daséik'w 9. boy yadaak'atsk'u 10. apple x'áax' x'áax' aasí 11. apple tree 12. shelter of a tree aas seiví 13. shade/shadow of tree aas xeiyí 14. board ťáa x'úx' 15. paper 16. tree stump αας φοοινί Phrases 17. Y'all point to the (tree). [plural] (Aas)t yich'ix'. 18. Y'all point to the (apple). (X'áax')t yich'ix'. 19. Y'all point to the (sun). (Gagaan)t yich'ix'. 20. Y'all point to the boy. (Yadaak'atsk'u)t yich'ix'. 21. Y'all touch the (tree). [plural] (Aas)t yishi. 22. Y'all touch the (apple). (X'áax')t yishi. 23. Y'all touch the (picture of a sun). (Gaqaan yahaayí)t yishi. 24. Y'all touch the (boy). (Yadaak'atsk'u)t yishi. 25. Touch the (tree). [singular] (Aas)t shi. 26. Point to the (tree). [singular] (Aas)t ch'ix'. 27. What is this? Q: Daa sáyá? 28. That is (a tree). 29. What does (the boy) want? (yadaak'atsk'u)? 30. He wants (an apple). 31. He wants (shelter). 32. He wants (shade) 33. He wants (paper). 34. He wants (boards). 35. What does the (tree) need? 36. It needs (water). 37. It needs (soil). 38. It needs (sun). 39. It needs (air).

A: (Aas) áwé. Daa sá du tuwáa sigóo wé (X'áax') du tuwáa sigóo. (Deili) du tuwáa sigóo (Aas xeiyí) du tuwáa sigóo. (X'úx') du tuwáa sigóo (T'áa) du tuwáa sigóo Daat eetéenax sá yatee wé (aas)? (Héen) eetéenax yatee. (Kúlk'w) eetéenax yatee. (Gaqaan) eetéenax yatee. (Yées daséikw) eetéenax yatee.

### Lesson 2

Vocabulary	
40. root	<u>x</u> aat
41. trunk	aas tuságu
42. bark	at looní
43. branches	at t'áni
44. tree crown (top)	aas shakée
45. leaf	kayaaní
46. cambium	sáx'
47. cone	s'óos'ani
48. its seeds	at x'aakeidí
49. its sprouts	at shaadí
50. heartwood	a tu.eetí
51. heart	téix'
52. circle	koojúxaa yá <u>x</u>
Phrases	
53. What is this called in Lingít? <u>x</u> 'éiná <u>x</u> ?	Wáa sá duwasáakw yáaťaa Lingít
54. It is called (a cone).	(S'óos'ani) yoo duwasáakw.
55. It is called (a leaf).	(Kayaaní) yóo duwasáakw.
56. It is called (a root).	( <u>X</u> aat) yóo duwasáakw.
57. It is called (the trunk).	(Aas tuságu) yóo duwasáakw.
58. It is called (bark).	(At looní ) yóo duwasáakw.
59. It is called (branches).	(At t'áni) yóo duwasáakw.
60. We will walk in the forest.	As gutúdei ga <u>x</u> too.aat
61. We will look at alder and cottonwood tree <i>aga<u>x</u>tool<u>g</u>ein.</i>	es. Keishísh ka dú <u>k</u> aadei
62. Let's walk over there.	Aadéi na <u>x</u> too.aat.
63. Walk over there. [plural]	Aadéi nay.á.
64. Walk over there. [singular]	Aadéi nagú.
65. Stop.	Tliyéix'.
66. Look at (the leaf).	(Kayaaní)† eel <u>g</u> éin.
67. Look over there.	Yoot eel <u>g</u> ein.
68. Look at the trees.	(Aas)t eel <u>g</u> ein.
69. Draw bark.	(At looní) yahaahí kayshaxít.
70. Color the bark brown.	S'agwaat yá <u>x</u> kaylas'éik'w wé (at looní).
71. Draw cambium.	(Sáx') <i>yahaahí kayshaxít.</i>
72. Color a green circle. <i>yahaayí.</i>	S'oow yá <u>x</u> kaylas'éik'w wé (koojúxaa)
73. Draw heartwood	(A tu.eetí) yahaahí Kayshaxít.
74. Color a red heart	<u>X</u> 'aan yá <u>x</u> kaylas'éik'w wé (tei <u>x')</u> .
75. How old are you?	X'oon táakw sáwé i <u>k</u> atáagu?

X'oon táakw sáwé i katáagu? (Keijín) táakw a<u>x</u> <u>k</u>atáagu. (Keijín) koojúxaa yahaayí kayshaxít.

76. I am (five) years old.

77. Draw (five) rings.

## Lesson 3

Vocabulary

	78. fall	yeis
	79. winter	táakw
	80. spring	taakw.eetí
	81. summer	<u>k</u> utaan
	82. season	ya <u>x k</u> uhá
	83. beach or mountain alder	keishísh
	84. cottonwood	dú <u>k</u>
	85. leaves	kayaaní
	86. branch	a t'áni
	87. shoots	a shaadí
	88. green	s'óow
	89. brown	s'agwáat
	90. gone	hóoch'
Phrase	S	
	91. What season is it?	Daat <u>k</u> uhá sáyá?
	92. It's (fall).	(Yéis) áyá.
	93. It's (winter).	(Táakw) áyá.
	94. It's (spring).	(Taakw.eetí) áyá.
	95. It's (summer).	( <u>K</u> utaan) áyá.
	96. Draw a (tree)	(Aas) yahaayí kayshaxít.
	97. We will go on a walk today.	Aadei ga <u>x</u> too.aat yaa yagiyee.
	98. Let's look at (leaves).	(Kayaaní) at aa <u>x</u> tool <u>g</u> ein.
	99. It's (fall) now.	(Yeis)t áyá <u>k</u> oowaháa.
	100. Leaves are brown in the fall.	S'agwaat yá <u>x</u> kayaaní yatee yeisx'w.
	101.Look at the (leaves).	(Kayaaní)t eel <u>g</u> éin.
	102. Draw (a tree).	(Aas) yaháayi kayshaxít.
	103. Let's look at (branches).	(A t'áni) at aa <u>x</u> tool <u>g</u> ein.
	104. It's (winter) now.	(Táakw)t áyá <u>k</u> oowaháa.
	105. Leaves are gone in the winter.	Hóoch' kayaaní táakwx'w.
	106. Look at the (branches).	(A t'áni)t eel <u>q</u> éin.
	107. Draw (branches).	(A t'áni) yaháayi kayshaxít.
	108. Let's look at (shoots).	(A sháadi) at aa <u>x</u> tool <u>g</u> ein.
	109. It's (spring) now.	(Taakw.eetí)t áyá <u>k</u> oowaháa.
	110. The leaves are shoots in the spring.	Kayaaní at sháadí yá <u>x</u> yatee
	taakw.eetíx'w.	
	111. Look at the (shoots).	(At shaadí)t eel <u>q</u> éin.
	112.Draw (shoots).	(At shaadí) yahaayí kayshaxít.

## Lesson 4

## Vocabulary 113.alder leaf 114.cottonwood leaf 115.brown 116.gold

keishísh kayaaní dú<u>k</u> kayaaní s'agwáat goon

- 117.green 118.orange 119.red 120. yellow 121.jagged 122. not jagged (straight) 123. narrow 124. wide 125. leaf veins Phrases 126. Look at the (leaves). 127. Pick up two leaves.
  - 128. Carry the leaves to the school.
  - 129. What color is the leaf?
  - 130. The leaf is (green).
  - 131. The leaf is (brown).
  - 132. The leaf is (gold).
  - 133. The leaf is (orange).
  - 134. The leaf is (red).
  - 135. The leaf is (yellow).
  - 136. Trace the leaf.
  - 137. Measure the leaf
  - 138. What size is the leaf?
  - 139. A big leaf.
  - 140. A small leaf.
  - 141. The leaf has smooth/straight edges.
  - 142. The leaf has jagged edges.
  - 143. The leaf is wide.
  - 144. The leaf is narrow.
  - 145. Are they the same?

### Lesson 5

### Vocabulary

•	
146. forest	as gutú
147. alder	keishísh
148. cottonwood	dú <u>k</u>
149. tree pattern	aas kaayí
150. tree trunk	aas tuságu
151.tree crown	aas shakée
152. (my) older brother [boy]	(a <u>x</u> ) hún <u>x</u> w
153. (my) sister [boy]	(a <u>x</u> ) dlaak'
154. (my) younger brother [boy]	(a <u>x</u> ) kéek'
155. (my) older sister [girl]	(a <u>x</u> ) shát <u>x</u>
156. (my) brother [girl]	(a <u>x</u> ) éek'
157. (my) younger sister [girl]	(a <u>x</u> ) kéek'
158. (my) grandparent	(a <u>x</u> ) léelk'w

The contents of this curriculum were developed under the Tlingit Language Immersion Program (2004) and Building on Excellence (2005) grants from the U.S. Department of Education. However, the contents do not necessarily represent the policy of the Dept. of Education and you should not assume endorsement by the Federal Government

s'oow shéi<u>x</u>'w <u>x</u>'aan tl'áatl' kasi<u>x</u>'á<u>x</u>w tlél koos<u>x</u>'á<u>x</u>w yeik lisaa yei kuwú<u>x</u>' kayaaní téet'i

(Kayaaní)t eelgéin. Aax yeik sanéi déix kayaaní. Sqóondei yeik sanéi wé kayaaní. Waa sákw liséik'w wé kayaaní? (S'oow) yáx yatee wé kayaaní. (S'agwáat) yáx yatee wé kayaaní. (Goon) yáx yatee wé kayaaní. (Shéix'w) yáx yatee wé kayaaní. (X'aan) yáx yatee wé kayaaní. (Tl'áatl') yá<u>x</u> yatee wé kayaaní. Kayaaní daa kayshaxít. Nakaa wé kayaaní. Waa sákw kugéi wé kayaaní? Kayaaní tléin. Kayaaní k'atsk'u Tlél koos<u>x</u>'áxw kayaaní wáni. Kasix'áxw kayaaní wání. Yawúx'u aa kayaaní. Yeik lisaa wé kayaaní. Ch'oo shóogu yá<u>x</u> gé has yatee?

159. (my) father 160. (my) mother 161.root 162. water

### Phrases

- 163. Draw an (alder).
- 164. Draw a (cottonwood).
- 165. Color the (alder).
- 166. Color the (cottonwood).
- 167. Cut out the (alder).
- 168. Cut out the (cottonwood).
- 169. Glue the (alder) on the paper.
- 170. Glue the (cottonwood) on the paper.
- 171. How deep is the water?
- 172. (#five) centimeters deep.

## Lesson 6

Vocabulary

	173. alder bark	keishísh looní
	174. cottonwood bark	dú <u>k</u> looní
	175. rubbing/image of the bark	at looní yahaayí
	176. box	<u>k</u> óok
	177. soil	kútlk'w
	178. water	héen
	179. sun	gagaan
Phrase	25	
	180. Walk with me.	A <u>x</u> een nay.aa
	181.Give me your hand.	Haandéi i jín.
	182. Be careful.	Jín kwat sheeltín.
	183. Stop!	Tliyéix'!
	184. Color the (bark).	(At looní) yahaayí kaylas'éik'i
	185. Put your hand in the box.	<u>K</u> oox toot i jín.
	186. What do you feel?	Daa sá jee idinook?
	187. I feel (alder bark).	(Keishísh looní) jee <u>x</u> dinook.
	188. I feel (cottonwood bark).	(Dú <u>k</u> looní) jee <u>x</u> dinook.
	189. I feel (alder leaves).	(Keishísh kayaaní) jee xdinoo
	190. I feel (cottonwood leaves).	(Dú <u>k</u> kayaaní) jee <u>x</u> dinook.
	191.Raise your hand if you win!	Kindéi i jín i yawadlaak!

192. I win!

### Lesson 7

### Vocabulary

103	pebbles	ľéiw
195.	peddies	TEIW
194.	soil	<u>k</u> útľkw
195.	root	<u>x</u> aat
196.	seed	at x'aakeidí

The contents of this curriculum were developed under the Tlingit Language Immersion Program (2004) and Building on Excellence (2005) grants from the U.S. Department of Education. However, the contents do not necessarily represent the policy of the Dept. of Education and you should not assume endorsement by the Federal Government

(a<u>x</u>) éesh (a<u>x</u>) tláa <u>x</u>aat héen

(Keishish) yahaayí kayshaxít. (Dúk) yahaayí kayshaxít. (Keishish) kaylas'éik'w. (Dú<u>k</u>) kaylas'éik'w. Kei xaash wé (Keishish). Kei xaash wé (Dúk). X'úx' kax' kalas'íx'w wé (keishish). X'úx' kax' kalas'íx'w wé (dúk). Waa sákw gwadlaan wé héen? (#keijín) centimeters gwadlaan.

'w. ok. Yaa <u>x</u>wadlaak'!

- 197. embryo
- 198. sprouts
- 199. leaf bud

#### Phrases

- 200. Put (gravel) in the pot.
- 201. Put the (soil) in the pot.
- 202. Plant the seeds.
- 203. Keep the soil moist.
- 204. Draw the (plant).
- 205. The (tree) is growing.
- 206. The (sprouts) are growing.
- 207. The (embryo) is growing.
- 208. The (root) is growing.
- 209. The (stem) is growing.
- 210. The (leaf) is growing.
- 211.Look at the (branch).
- 212. Look at the (leaf bud).
- 213. Draw the (leaf bud).

a tuyadi at shaadí a kayaaní oo<u>x</u>ú

<u>K</u>'wátlx' kaa yei na.oo wé (l'éiw). <u>K</u>'wátlx' kaa yei na.oo wé (<u>k</u>utlK'w). Kanaháa wé at x'aakeidí. Ch'a tlaakw kanaltl'áK'<u>x</u> wé kútlk'w. Wé (kayaaní) kayshaxít. (Aas) kei kana.éin. (A shaadí) kei kana.éin. (A tuyadi) kei kana.éin. (<u>X</u>aat) kei kana.éin. (<u>X</u>aaní) kei kana.éin. (<u>K</u>ayaaní) teel<u>g</u>ein. (<u>K</u>ayaaní oo<u>x</u>ú) teel<u>g</u>ein. (<u>K</u>ayaaní oo<u>x</u>ú) yahaayí kayshaxít.